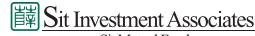
# Sit Balanced Fund

As of December 31, 2023



Sit Mutual Funds

800-332-5580

www.sitfunds.com

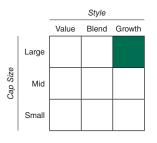
### INVESTMENT OBJECTIVE

Long-term capital growth consistent with preservation of principal and seeks to provide shareholders with regular income.

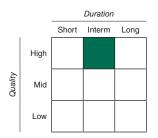
### INVESTMENT STRATEGY

The Fund seeks to achieve its objective by investing in a diversified portfolio of stocks and bonds. In seeking to achieve the Fund's long-term capital growth objective, the Fund invests in common stocks of growth companies. To provide shareholders with regular income, the Fund invests in fixed-income securities and/or common stocks selected primarily for their dividend payment potential.

### **EQUITY INVESTMENT STYLE**



#### **FIXED-INCOME INVESTMENT STYLE**



# **INDUSTRY EXPERIENCE**

The Fund is managed by a team of investment professionals led by:

Roger J. Sit, 33 years Bryce A. Doty, CFA, 33 years Ronald D. Sit, CFA, 39 years

# **INVESTMENT ADVISER**

#### Sit Investment Associates, Inc.

- Founded in 1981
- Employee-owned firm
- \$15.6 billion in assets under management
- Sole business is investment management
- Based in Minneapolis, Minnesota

# **FUND DETAILS**

Ticker:	SIBAX
CUSIP:	82980D-20-2
Inception Date:	12/31/93
Gross Expense Ratio(1):	1.05%
Net Expense Ratio(1):	0.85%

# **FUND PERFORMANCE (%)**

		Annualized Returns				
	3 Month	1 Year	3 Year	5 Year	10 Year	Since Inception
Balanced	11.37	22.64	4.38	10.63	8.28	7.37
S&P 500 <sup>®</sup> Index	11.69	26.29	10.00	15.69	12.03	10.14
Bloomberg Aggregate Bond Index	6.82	5.53	-3.31	1.10	1.81	4.41

Performance figures are historical and do not guarantee future results. Investment returns and principal value will vary, and you may have a gain or loss when you sell shares. Current performance may be lower or higher than the performance data quoted. Contact the Fund for performance data current to the most recent month-end. Returns include changes in share price as well as reinvestment of all dividends and capital gains. Returns do not reflect the deduction of taxes that a shareholder would pay on Fund distributions or the redemption of Fund shares. Management fees and administrative expenses are included in the Fund's performance. Returns for periods greater than one year are compounded average annual rates of return

# TOTAL RETURN BY CALENDAR YEAR (%)

	2014	2015	2016	2017	2018	2019	2020	2021	2022	YTD 2023
Balanced	9.15	2.25	4.60	17.74	-2.73	20.69	20.74	17.15	-20.84	22.64
S&P 500® Index	13.69	1.38	11.96	21.83	-4.38	31.49	18.40	28.71	-18.11	26.29
Bloomberg Aggregate Bond Index	5.97	0.55	2.65	3.54	0.01	8.72	7.51	-1.54	-13.01	5.53

### **TOP HOLDINGS**

Stocks		Bonds			
Company Name	% of Net Assets	Company Name	% of Net Assets		
Microsoft Corp.	5.3	U.S. Treasury Notes, 4.50%, 11/15/33	0.8		
Apple, Inc.	4.7	FNMA, 6.00%, 10/1/53	0.6		
Alphabet, Inc.	4.1	FNMA, 4.50%, 9/1/52	0.6		
NVIDIA Corp.	3.6	FNMA, 4.50%, 7/1/52	0.6		
Broadcom, Inc.	3.0	JP Morgan Mortgage Trust, 5.00%, 7/25/52	0.5		

# **PORTFOLIO ALLOCATION (%)**

Stocks	63.2
Bonds	32.7
Cash and Other Net Assets	4.1

# **PORTFOLIO CHARACTERISTICS**

Fund Assets (Millions):	\$55.9
Number of Holdings:	222

(1) Expense ratios are as stated in the prospectus dated November 1, 2023 and include Acquired Fund Fees and Expenses which represent fees and expenses incurred indirectly by the Fund as a result of its investment in shares of investment companies. Sit Investment Associates, Inc. (the "Adviser") has agreed to a management fee waiver equal to 0.20% through June 30, 2025. Until such date, the waiver cannot be terminated without approval by the Fund's Board of Directors. After June 30, 2025, the Adviser may elect to extend, modify or terminate the fee waiver.

See important information on the reverse side including a discussion of the risks of investing in the Fund and definitions of terms.

Mutual fund investing involves risk; principal loss is possible. There is no guarantee the Fund's investment objectives will be achieved, and the market value of securities held by the Fund may fall or fail to rise. The Fund's focus on growth stocks may cause the Fund's performance at times to be better or worse than the performance of funds that focus on other types of stocks or that have a broader investment style. An increase in interest rates may lower the value of the fixed-income securities held by the Fund. A decrease in interest rates may lower the income earned by the Fund.

More information on these risks considerations, as well as information on other risks to which the Fund is subject, are included in the Fund's prospectus. The prospectus may be obtained by calling Sit Mutual Funds at 1-800-332-5580 or at www.sitfunds.com. Read the prospectus carefully before investing. Investment return and principal value of an investment will fluctuate so that an investor's shares when redeemed may be worth more or less than their original cost. Carefully consider the Fund's investment objectives, risks, charges and expenses before investing.

Fund holdings, sector allocations (as % of market value) and portfolio characteristics may change at any time and are not investment recommendations. The **S&P 500® Index** is an unmanaged capitalization-weighted index that measures the performance of 500 widely held common stocks of large-cap companies. The **Bloomberg Aggregate Bond Index** is an unmanaged market value-weighted index which measures the performance of investment grade debt securities with maturities of at least one year. Total return comprises price appreciation/depreciation and income as a percentage of the original investment. Indices are rebalanced monthly by market capitalization. It is not possible to invest directly in an index.